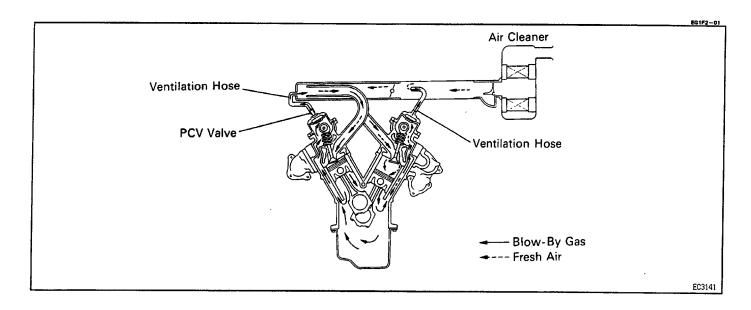
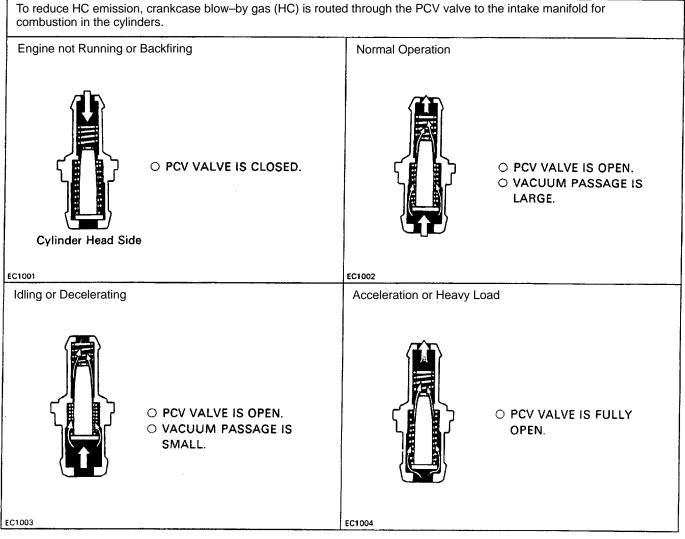
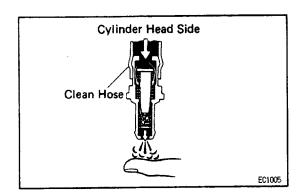
POSITIVE CRANKCASE VENTILATION (PCV) SYSTEM





EG1F3-01



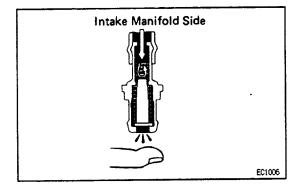
PCV VALVE INSPECTION

- 1. REMOVE PCV VALVE
- 2. ATTACH CLEAN HOSE TO PCV VALVE
- 3. BLOW AIR FROM CYLINDER HEAD SIDE

Check that air passes through easily.

NOTICE: Do not suck air through the valve.

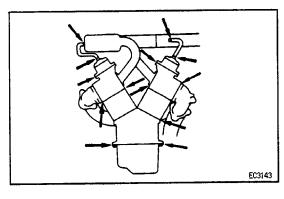
Petroleum substances inside the valve are harmful.



4. BLOW AIR FROM INTAKE MANIFOLD SIDE

Check that air passes through with difficulty. If the PCV valve fails either check, replace it.

5. REINSTALL PCV VALVE



PCV HOSES AND CONNECTIONS INSPECTION

VISUALLY INSPECT HOSES, CONNECTIONS AND GASKETS

Check for cracks, leaks or damage.

EG1F4-01