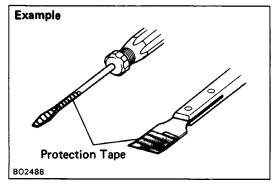
## **BODY**

## **GENERAL INFORMATION**

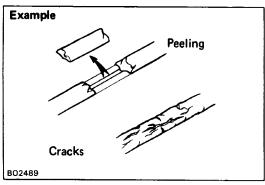
If there is a possibility the body and/or parts may be damaged, first remove the danger before performing repair operations.

## Example:

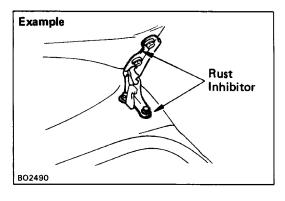
1. Apply protection tape to the body adjacent to the body parts when removing and installing.



2. When prying off the body parts with a screwdriver or scraper etc., be sure to apply protection tape to the tip or blade to prevent damage to the paint film or body part.



- If anti–rust agents are damaged while repairing other parts, be sure to repair the anti–rust agent. Example:
- If body sealant, paint film or undercoat are damaged by peeling, cracks, etc., be sure to repair each with an anti–rust agent.



2. If a hinge or exterior body panel is loosened or removed, be sure apply rust inhibitor after repairs.